# **Technical Data Sheet**

Customer Part No.:

	Inhere Part No.: S	1608BPYG00T-ZB01-AM	
	Part Name: 1608	黄绿光加齐纳 LED	
	Spec Issue Date: 2	024-10-21	
	Revision No.: A		
	Product Gradation	ı : AEC-Q102 Compliance	
■ Sample ■ Electrical	rewith the following in □OQC Inspection Characteristics Curvers recommendation  y: Lily 1-10-21	formation for your approval: etion Record ■LED Dime Internal Circuit Diagran Checked by: Tom Date: 2024-10-21	ension n Approved by : Ares Date : 2024-10-21



东莞市银河光电有限公司 Dongguan Inhere Opto Co.,Ltd. 地址:东莞市莞城科技园 D 幢

ADD: Building D, Guancheng Science & Technology Park, Dongguan

TEL: 0769-23320868 FAX: 0769-23320878

E-mail: bill@inhereopto.com Http://www.inhereopto.com

#### **Features**

1.6mm×0.8mm SMD LED, 0.55mm thickness

Low power consumption

Wide view angle

Package: 4000pcs/reel

**RoHS Compliant** 

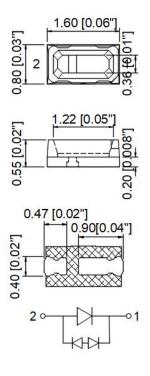
## **Applications**

Automotive backlighting or indicator

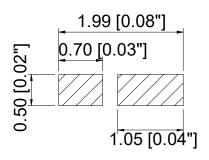
Ideal for back light and indicator

Various colors and lens types available

## **Package Outlines**



## **Recommend Pad Layout**





Part No.		Emitted color	Dice	Lens color
	S1608BPYG00T-ZB01-AM	Yellow Green	AlGaInP	Water transparent

## Notes:

All dimensions are in millimeters (inches).

Tolerances are  $\pm\,0.1$ mm (0.004inch) unless otherwise noted.

Part No.: S1608BPYG00T-ZB01-AM Prepared by: Lily

Rev.: A Checked by: Tom

Absolute Maximum Ratings (Ta=25℃)

Parameter	Symbol	Value	Unit
Forward current	If	20	mA
Peak pulsing current (1/10 duty f=1kHz)	Ifp	100	mA
Power dissipation	Pd	44	mW
ESD(HBM,R=100KΩ,C=100pF)		4	KV
Reverse voltage	Vr	12	V
Operating temperature	Тор	-40 ~+110	${\mathbb C}$
Storage temperature	Tstg	-40 ~+110	${\mathbb C}$
Junction temperature	Tı	125	${\mathbb C}$
Humidity Sensitive Level	MSL	2a	

Electro-Optical Characteristics (Ta=25 ℃)

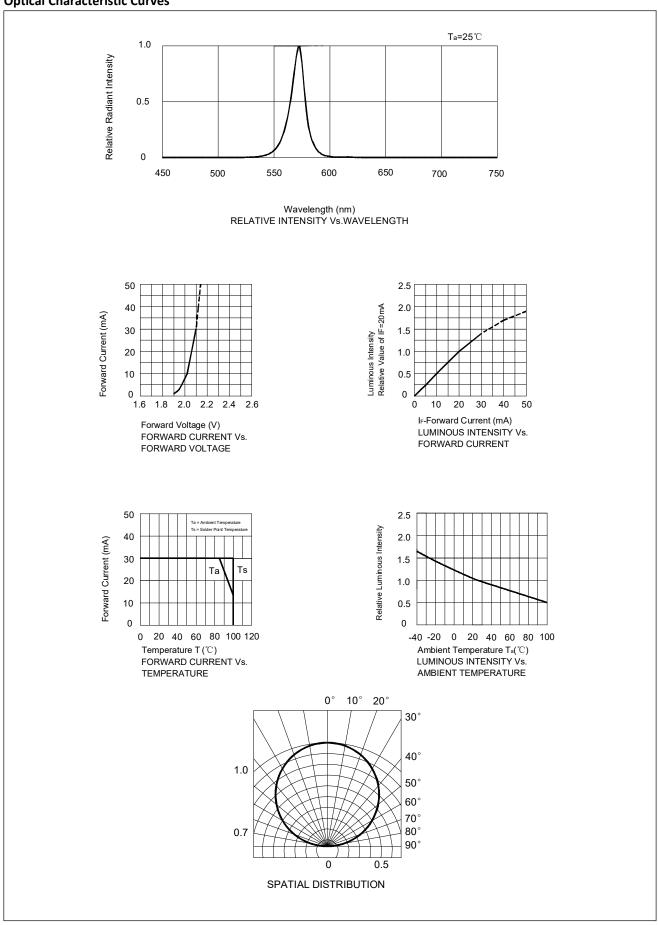
Para series	Test Condition	Symbol	Value			
Parameter			Min	Тур	Max	Unit
Wavelength at peak emission	If=2mA	λр		570		nm
Spectral half bandwidth	If=2mA	Δλ		16		nm
Dominant wavelength	If=2mA	λd	566		576	nm
Forward voltage	If=2mA	Vf	1.6		2.2	V
Luminous intensity	If=2mA	lv	3.2	5.0	-	mcd
Viewing angle	If=2mA	2 θ 1/2		120		Deg
Reverse current	Vr=5V	lr			10	μА

Part No.: S1608BPYG00T-ZB01-AM

Prepared by: Lily

Checked by: Tom

#### **Optical Characteristic Curves**

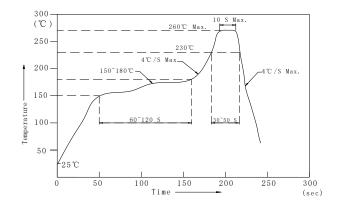


Date: 2024-10-21

Approved by: Evan

#### **Reflow Profile**

#### ■ Reflow Temp/Time



#### Notes:

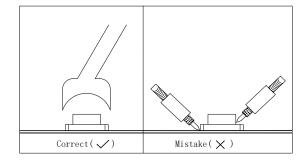
- 1. We recommend the reflow temperature 245  $^{\circ}$ C (±5  $^{\circ}$ C).the maximum soldering temperature should be limited to 260  $^{\circ}$ C.
- 2. Don't cause stress to the epoxy resin while it is exposed to high temperature.
- 3. Number of reflow process shall be 2 times or less.

## ■Soldering iron

Basic spec is  $\leq$  5sec when 320°C ( $\pm$ 20°C). If temperature is higher, time should be shorter ( $\pm$ 10°C  $\rightarrow$  -1sec). Power dissipation of iron should be smaller than 20W, and temperatures should be controllable. Surface temperature of the device should be under 350°C.

#### ■ Rework

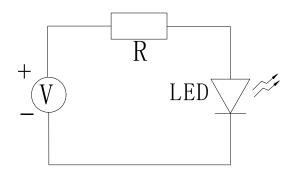
- 1. Customer must finish rework within 5 sec under 340℃.
- 2. The head of iron cannot touch copper foil.
- 3. Twin-head type is preferred.



■ Avoid rubbing or scraping the resin by any object, during high temperature, for example reflow solder etc.

## **Test Circuit and Handling Precautions**

#### ■ Test circuit



## ■ Handling precautions

## 1. Over-current-proof

Customer must apply resistors for protection; otherwise slight voltage shift will cause big current change (Burn out will happen).

#### 2. Storage

2.1 It is recommended to store the products in the following conditions:

Humidity: 60% R.H. Max.

Temperature: 5°C ~30°C

2.2 Shelf life in sealed bag: 12 month at  $<5^{\circ}\text{C}^{\sim}30^{\circ}\text{C}$  and <30% R.H. after the package is opened, the products should be used within 4 weeks or they should be keeping to stored at  $\leq$  20 R.H. with zip-lock sealed.

#### 3. Baking

It is recommended to baking before soldering when the pack is unsealed after 4 weeks. The Conditions are as followings:

3.1 60±3  $^{\circ}$ C x (12~24hrs) and <5%RH, taped reel type

3.2 100±3°C x (45min~1hr), bulk type

3.3 130±3 $^{\circ}\mathrm{C}$  x (15~30min), bulk type

## Test Items and Results of Reliability (1)

Test Item	Test Conditions	Standard Test Method	Note	Number of Test
External Visual	Ta=25±3℃ ψ(%)=40%RH∼60%RH	JESD22 B-101B		
Parametric Verification	Ta=25±3℃ ψ(%)=40%RH∼60%RH	JESD22 A-108C		0/25
D.P.A	Ta=25±3 $^{\circ}$ C $_{\psi}$ (%)=40%RH $_{\odot}$ 60%RH Random Sample H3TRB, HAST,TC	AEC-Q101-004-C		0/3
ESD	Ta=25±3℃ ψ(%)=40%RH∼60%RH HBM: R=1.5KΩ C=100pF	JESD22 A-114E	3 times Negative/ Positive	0/30
Physical Dimension	Ta=25±3℃ ψ(%)=40%RH∼60%RH	JESD22 B-100B		0/3
Vibration Variable Frequency	Ta=25±3 $^{\circ}$ C $\psi$ (%)=40%RH $^{\circ}$ 60%RH 0.06inch displacement,20 to 100Hz,50g 100Hz to 2KHz	JESD22 B-103B	4times	0/30
Mechanical Shock	Ta=25 $\pm$ 3 $^{\circ}$ C $\psi$ (%)=40%RH $^{\circ}$ 60%RH 1500g's for 0.5s,5blows, 3orentation	JESD22 B-104C	3times	0/30
Temperature Cycling	Ta=-40°-100°C,30min dwell, 5min transfer,1000 cycles	JESD22 A-104C	1000cycles	0/77
Power Temperature Cycling	Ta=-40∼100°C 20min dwell/1hour transition 2 min ON / 2 min OFF	JESD22 A-105C	1000cycles	0/77
Steady-state temperature- humidity bias life test	Ta=100℃,ψ(%)=85%RH	JESD22 A-101C	1000hrs	0/77

Part No.: S1608BPYG00T-ZB01-AM Prepared by: Lily

Rev.: A Checked by: Tom

## Test Items and Results of Reliability (2)

Test Item	Test Conditions	Standard Test Method	Note	Number of Test
High Temperature Operating Life	Ta=100℃	JESD22 A-101C	1000hrs	0/77
Low Temperature Operating Life	Ta=-40°C	JESD22 A-101C	1000hrs	0/77
Low Temperature Storage Life	Ta=-40℃, non-operating	JESD22 A-119	1000hrs	0/77
High Temperature Storage Life	Ta=100℃, non-operating	JESD22 A-103C	1000hrs	0/77
Thermal Cycles	Ta=-40∼100°C,20min dwell, <10 second transfer	JESD22 A-104C	1000cycles	0/77
High Temperature Reverse Bias Test	Ta=100°C,VR=5V	JESD22 A-108C	1000hrs	0/77
Bond Shear/ Die Shear	Ta=25±3℃ ψ(%)=40%RH∼60%RH	AEC-Q101-D1		0/10
Sulphur resistance	Ta=40±3 ℃ ψ(%)=90%RH Concentration:H2S/15PPM	IEC60810	336hrs	0/10
Salt Atmosphere	Ta=35±3℃,PH=6.0~7.5	JESD22 A-107B	24hrs	0/5
Reflow soldering	Ta=260±5℃,Time=10S	JESD22 B-106C	5 times	0/30

Part No.: S1608BPYG00T-ZB01-AM Prepared by: Lily

Rev.: A Checked by: Tom

## Forward Voltage Rank Combination (IF=2mA)

Rank	Min.	Max.	Unit
5	1.6	1.8	
6	1.8	2.0	V
7	2.0	2.2	

Luminous Intensity Rank Combination (IF=2mA)

Rank	Min.	Max.	Unit
7	3.2	5.0	
8	5.0	8.0	
9	8.0	12.5	mcd
А	12.5	16.0	
В	16.0		

**Dominant Wavelength Rank Combination (IF=2mA)** 

Rank	Min.	Max.	Unit
G9	566	568	
G10	568	570	
G11	570	572	nm
G12	572	574	
G13	574	576	

#### Notes

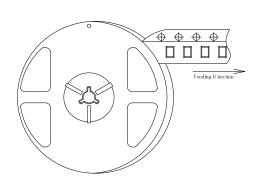
- 1. The tolerance of forward voltage is ±0.1V.
- 2. The tolerance of luminous intensity (Iv) is  $\pm 11\,\%$  .
- 3. The tolerance of dominant wavelength is±1nm.
- 4. This specification is preliminary.
- 5. This specification is a standard specification of our factory, can make in accordance with customer's special requirement.

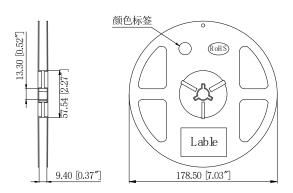
Part No.: S1608BPYG00T-ZB01-AM Prepared by: Lily

Rev.: A Checked by: Tom

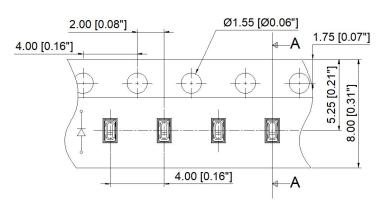
## • Feeding Direction

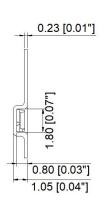




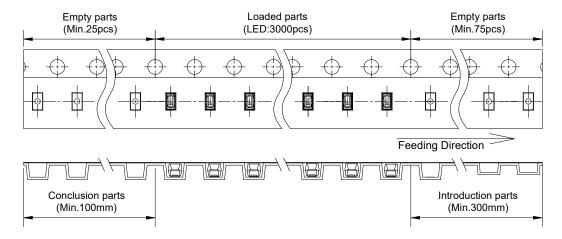


## Dimensions of Tape (Unit: mm)





## Arrangement of Tape

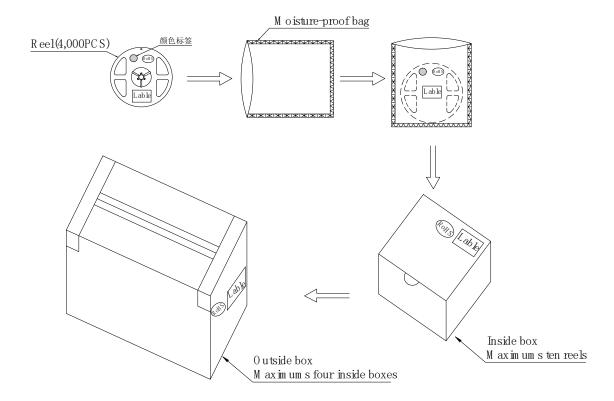


#### Notes:

- 1. Empty component pockets are sealed with top cover tape.
- 2. The maximum number of missing lamps is two.
- 3. The cathode is oriented towards the tape sprocket hole in accordance with ANSI/EIA RS-481 specifications.
- 4. 4,000pcs/Reel.

#### 1608 Series SMD Top LED Lamps Packaging Specifications

#### Packaging specifications



## Notes:

Reeled products (numbers of products are 4,000pcs) packed in a seal off moisture-proof bag along with a desiccant one by one, ten moisture-proof bag of maximums (total maximum number of products are 40,000pcs) packed in an inside box (about size: 240x 230x 130mm) and four inside boxes of maximums are put in the outside box (about size: 545mm x 260mm x 250mm) Together with buffer material, and it is packed. (Part No., Lot No., quantity should appear on the label on the moisture-proof bag, part No. And quantity should appear on the label on the cardboard box.) The number of the loading steps of outside box (cardboard box) has it to three steps.

Part No.: S1608BPYG00T-ZB01-AM

Prepared by: Lily

Rev.: A Checked by: Tom