# **Specifications for Approval**

Customer Pa	rt No.:					
Inhere Part N	No.: S3227DHMRYGT-006					
Part Name: 3	3227 红黄绿双色 LED					
Spec Issue Da	Spec Issue Date: 2018-07-19					
Revision No.:	: A					
=======================================						
	Curve ■ Internal Circuit	LED Dimension				
Prepared by: Lily	Checked by: Tom	Approved by: Wangxiaojun				
Date: 2018-07-19  Customer Opinion	Date: 2018-07-19	Date: 2018-07-19				
<ul><li>Approve and no objection</li></ul>	1					
Reject with the following						



东莞市银河光电有限公司 DongGuan Inhere Opto CO.,LTD. 地址:东莞市莞城科技园 D 幢 ADD:Guancheng Science & Technology Park, DongGuan TEL: 0769-23320868 FAX: 0769-23320878

E-mail: bill@inhereopto.com Http://www.inhereopto.com

## **Features**

3.2mm x 2.7mm SMD LED, 1.1mm thickness

Low power consumption

Wide view angle

Package: 3000pcs/reel

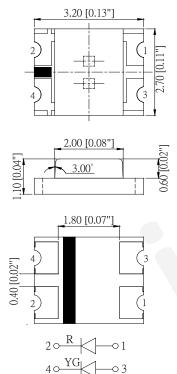
**RoHS Compliant** 

# **Applications**

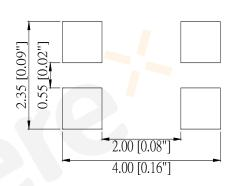
Ideal for back light and indicator

Various colors and lens types available

# **Package outlines**



# **Recommend Pad Layout**





Part No.	Emitted color	Dice	Lens color
	Red	AlGaInP	
S3227DHMRYGT-006	Yellow Green	AlGaInP	Water transparent

### Notes:

- 1. All dimensions are in millimeters (inches);
- 2. Tolerances are  $\pm 0.1 \text{mm}$  (0.004inch) unless otherwise noted.

Part No.: S3227DHMRYGT-006 Prepared by: Lily Rev.: A Checked by: Tom

# Absolute Maximum Ratings (Ta=25℃)

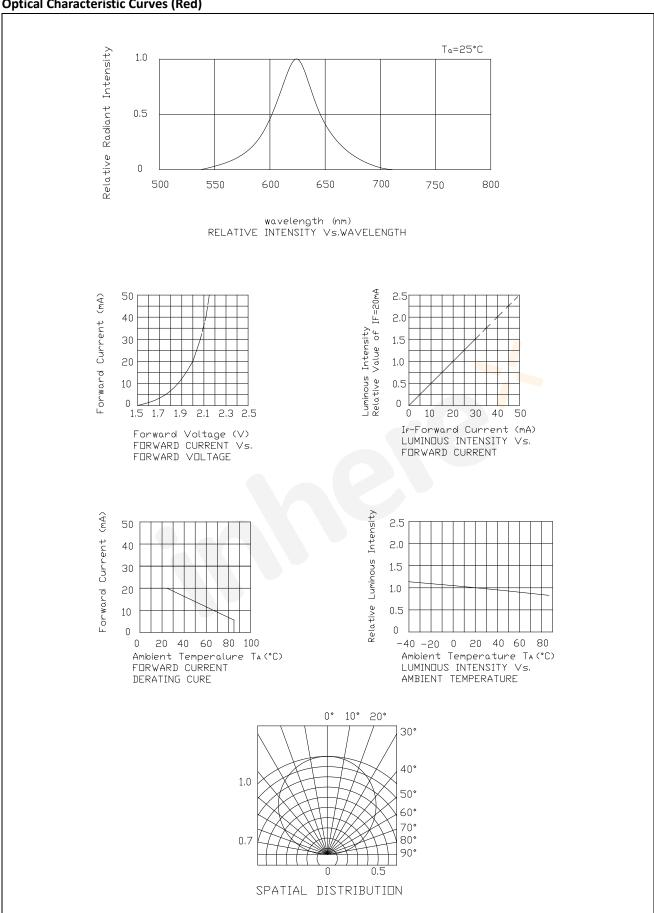
Parameter	Council of	Value		
Parameter	Symbol	R	YG	Unit
Power dissipation	Pd	72	72	mW
Forward current	If	30		mA
Reverse voltage	Vr	5		V
Operating temperature	Тор	-40 ~+80		$^{\circ}$ C
Storage temperature	Tstg	-40 ~+85		$^{\circ}$ C
Peak pulsing current (1/8 duty f=1kHz)	Ifp	1	25	mA

# Electro-Optical Characteristics (Ta=25℃)

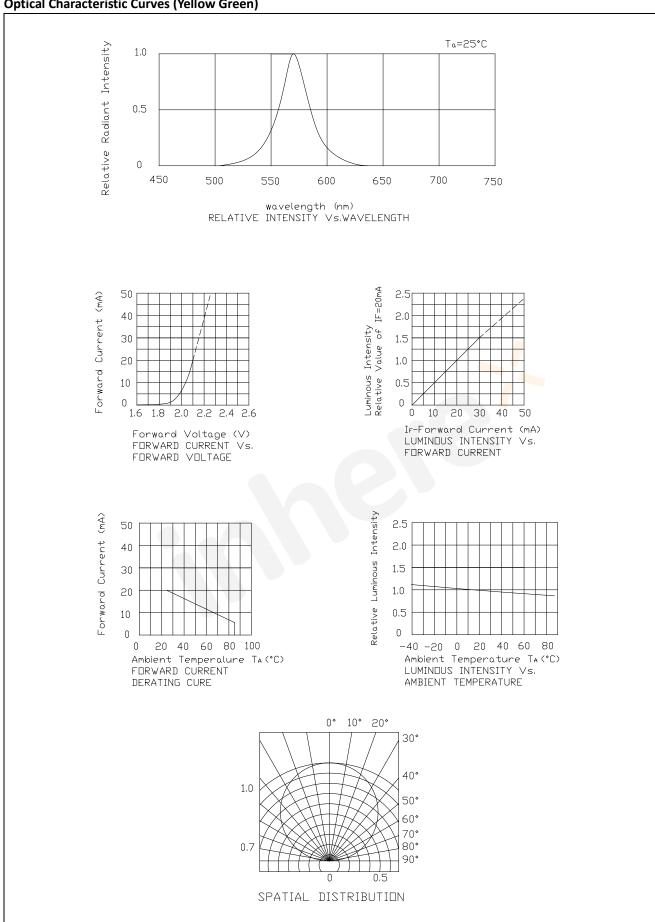
Davamatar	Test	Symbol		Value			Unit
Parameter	Condition	Symi	Symbol		Тур	Max	Silit.
Wavelength at peak emission	lf=20mA	λр	R		635		nm
Transien, gan de pean ennealen		۲	YG		566		
Spectral half bandwidth	If=20mA	Δλ	R		43		nm
Spectral Hall Ballawidth	11-2011174		YG		32		11111
Dominant wavelength	If=20mA	λd	R	620		630	nm
Dominant wavelength		ar u	YG	565		576	
Forward voltage	If=20mA	Vf	R	1.8		2.4	V
Torward voltage	11 201117	<b>V</b> '	YG	1.8		2.4	V
Luminous intensity	If=20mA	lv	R	63	120		mcd
Editinous interisity	11-2011174	YG		25	40		IIICu
Viewing angle at 50% lv	If=10mA	<b>2</b> θ <b>1</b>	./2		120		Deg
Reverse current	Vr=5V	lr				10	μΑ

Part No.: S3227DHMRYGT-006 Prepared by: Lily Rev.: A Checked by: Tom

## **Optical Characteristic Curves (Red)**

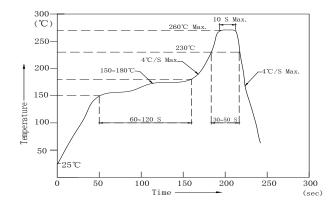


## **Optical Characteristic Curves (Yellow Green)**



#### **Reflow Profile**

## ■ Reflow Temp/Time



#### Notes:

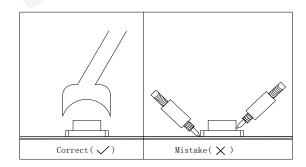
- 1. We recommend the reflow temperature 245  $^{\circ}$ C (±5  $^{\circ}$ C).the maximum soldering temperature should be limited to 260  $^{\circ}$ C.
- 2. Don't cause stress to the epoxy resin while it is exposed to high temperature.
- 3. Number of reflow process shall be 2 times or less.

## ■Soldering iron

Basic spec is  $\leq$  5sec when 320°C (±20°C). If temperature is higher, time should be shorter (+10°C $\rightarrow$  -1sec). Power dissipation of iron should be smaller than 20W, and temperatures should be controllable .Surface temperature of the device should be under 350°C.

## ■Rework

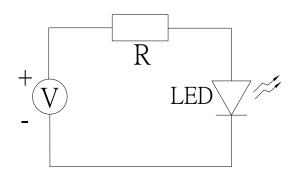
- 1. Customer must finish rework within 5 sec under 340°C.
- 2. The head of iron cannot touch copper foil
- 3. Twin-head type is preferred.



■ Avoid rubbing or scraping the resin by any object, during high temperature, for example reflow solder etc.

## Test circuit and handling precautions

#### ■ Test circuit



## ■ Handling precautions

### 1. Over-current-proof

Customer must apply resistors for protection; otherwise slight voltage shift will cause big current change (Burn out will happen).

### 2. Storage

2.1 It is recommended to store the products in the following conditions:

Humidity: 60% R.H. Max.

Temperature: 5°C~30°C

2.2 Shelf life in sealed bag: 12 month at  $<5^{\circ}\text{C}^{\sim}30^{\circ}\text{C}$  and <30% R.H. after the package is opened, the products should be used within a week or they should be keeping to stored at  $\leq$  20 R.H. with zip-lock sealed.

#### 3. Baking

It is recommended to baking before soldering when the pack is unsealed after 72hrs. The Conditions are as followings:

- $3.1 60\pm3$  °C x ( $12\sim24$ hrs) and <5%RH, taped reel type
- 3.2 100±3°C x (45min~1hr), bulk type
- 3.3 130±3°C x (15~30min), bulk type

# **Test Items and Results of Reliability**

Test Item	Test Item Test Conditions Standard Test Method		Note	Number of Test
Reflow Soldering	Ta=260±5 ℃ ,Time=10±2S	JB/T 10845-2008	3times	0/22
Salt Atmosphere	Ta=35±3℃,PH=6.5~7.2	GB/T 2423.17-2008	24hrs	0/22
Temperature Cycling	-40±5°C 30±1min  ↑→(25°C/5±1min)↓ 100±5°C 30±1min	GB/T 2423.22-2012	100cycles	0/22
Thermal Shock	Ta=- $40\pm5$ $^{\circ}$ C $\sim$ 100 $\pm5$ $^{\circ}$ C, 15 $\pm$ 1min dwell	GB/T 2423.22-2012	100cycles	0/22
High Humidity High Temp. Cycling	Ta=30 $\pm$ 5 $^{\circ}$ C $\sim$ 65 $\pm$ 5 $^{\circ}$ C, 90 $\pm$ 5%RH,24hrs/1cycle	GB/T 2423.4-2008	10cycles	0/22
High Humidity High Temp. Storage Life	Ta=85±5℃,ψ(%)=85±5%RH	GB/T 2423.3-2006	1000hrs	0/22
High Temperature Storage Life	Ta=100±5℃,non-operating	GB/T 2423.2-2008	1000hrs	0/22
Low Temperature Storage Life	Ta=-40±5℃,non-operating	GB/T 2423.1-2008	1000hrs	0/22
Life Test	Ta=26±5℃,@20mA, ψ(%)=25%RH∼55%RH		1000hrs	0/22
High Humidity High Temp. Operating Life	Ta=85±5˚C ,@20mA, ψ(%)=85%RH	GB/T 2423.3-2006	500hrs	0/22
Low Temperature Operating Life	Ta=-20±5℃,@20mA	GB/T 2423.1-2008	1000hrs	0/22

Part No.: S3227DHMRYGT-006 Prepared by: Lily

Rev.: A Checked by: Tom

# Forward Voltage Rank Combination (IF=20mA)

Rank		Min.	Max.	Unit
Red		1.8	2.4	V
Yellow Green		1.8	2.4	V

Luminous Intensity Rank Combination (IF=20mA)

Ra	ank	Min.	Max.	Unit
	Н	63	80	
	1	80	100	
Red	J	100	125	
	К	125	160	
	L	160		mand
	D	25	32	mcd
	E	32	40	
Yellow Green	F	40	50	
	G	50	50	
	Н	63		

**Dominant wavelength Rank Combination (IF=20mA)** 

Rank		Min.	Max.	Unit
Dod	t	620	625	
Red	u	625	630	
	Н	565	568	nm
Yellow Green	i	568	572	
	j	572	576	

Group Name on Label (Example DATA: □It □Ei 20)

DATA: □I	t □Ei 20	Vf(V)	lv (mcd)	λd (nm)	Test Condition
Red	□→I→t→20	1.8~2.4	80~100	620~625	IF-20ma A
Yellow Green	□→E→i→20	1.8~2.4	32~40	568~572	IF=20mA

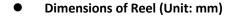
#### Notes:

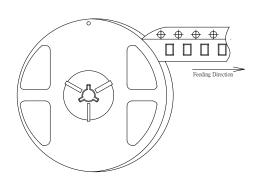
- 1. The tolerance of luminous intensity (Iv )is  $\pm 15\,\%$  .
- 2. The tolerance of dominant wavelength is  $\pm 1$ nm.
- 3. This specification is preliminary.
- 4. This specification is a standard specification of our factory, can make in accordance with customer's special requirement.

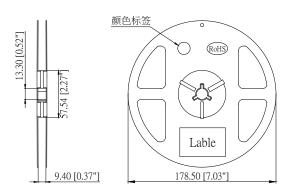
Part No.: S3227DHMRYGT-006 Prepared by: Lily Rev.: A Checked by: Tom

### 3227 Series SMD Chip LED Lamps Packaging Specifications

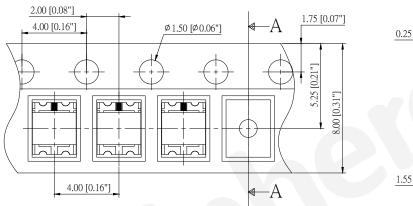
# Feeding Direction

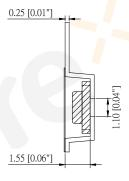




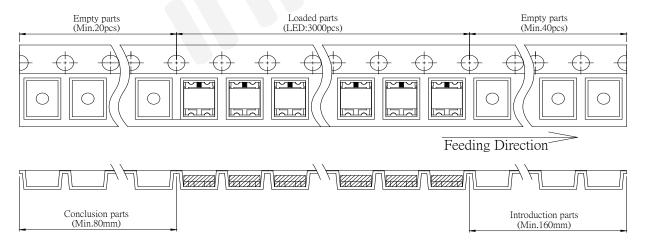


# • Dimensions of Tape (Unit: mm)





# Arrangement of Tape



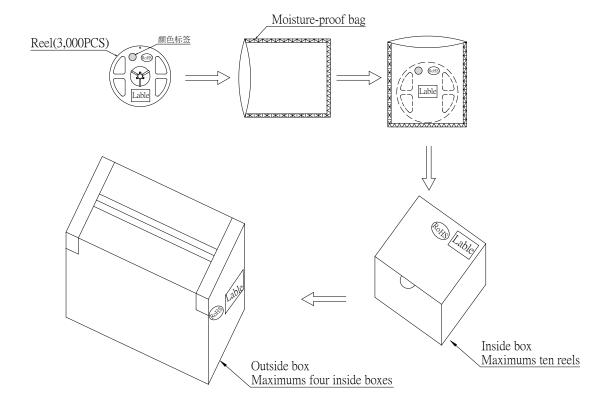
### Notes:

- 1. Empty component pockets are sealed with top cover tape;
- 2. The maximum number of missing lamps is two;
- 3. The cathode is oriented towards the tape sprocket hole in accordance with ANSI/EIA RS-481 specifications.
- 4. 3,000pcs/Reel.

Part No.: S3227DHMRYGT-006 Prepared by: Lily Rev.: A Checked by: Tom

### 3227 Series SMD Chip LED Lamps Packaging Specifications

## Packaging specifications



## Notes:

Reeled products (numbers of products are 3,000pcs) packed in a seal off moisture-proof bag along with a desiccant one by one, ten moisture-proof bag of maximums (total maximum number of products are 30,000pcs) packed in an inside box (about size: 240x 230x 130mm) and four inside boxes of maximums are put in the outside box (about size: 545mm x 260mm x 250mm) Together with buffer material, and it is packed. (Part No., Lot No., quantity should appear on the label on the moisture-proof bag, part No. And quantity should appear on the label on the cardboard box.) The number of the loading steps of outside box (cardboard box) has it to three steps.

Part No.: S3227DHMRYGT-006

Prepared by: Lily

Rev.: A Checked by: Tom